### **BCPS STUDENT (Grades 6-12) CUSTOMER SURVEY 2024**

run on 01/13/2025





### **BCPS STUDENT (Grades 6-12) CUSTOMER SURVEY 2024**

run on 01/13/2025

**Custom Survey** 

1 survey(s) 59206 response(s) 157 school(s) included

Report	<b>Filters</b>
--------	----------------

School: Race: Grade: N/A N/A

Gender: Ethnicity: Tag: N/A N/A N/A



## BCPS STUDENT (Grades 6-12) CUSTOMER SURVEY 2024 run on 01/13/2025

**Custom Survey** 

1 survey(s) 59206 response(s) 157 school(s) included

### **BCPS STUDENT (Grades 6-12) CUSTOMER SURVEY 2024**

Demo	ographics	Number of Responses	Percentages of Total Responses
1. Gender			
	Male	28,49	5 48%
	Female	28,63	9 49%
	Other	1%	
	Prefer not to answer	2 2% 58849 respondents	
2. Race			
	American Indian or Alaska Native	1%	
	Asian	12 5%	
	Black or African American	21,102 379	6

Native Hawaiian or Other Pacific Islander

White 18,067 32%

Multiracial 5,820 10%

Other 8,552 15%

57317 respondents

3. Ethnicity

Hispanic 23,150 44%

Non-Hispanic or Latino 21,754 41%

Prefer not to answer 8,242 16%

53146 respondents

4. Grade

Grade 6 8,762 15%

Grade 7 8,473 14%

Grade 8 9,312 16%

Grade 9 9,364 16%

Grade 10 8,881 15%

Grade 11 7,653 13%

Grade 12 6,761 11%

### C. Safety

**1.** I feel safe at my school.

Strongly Agree 7,784 13%

Agree 21,008 35%

Neutral 22,801 39%

Disagree 548 8%

Strongly Disagree 35 5%

59206 respondents

2. I feel safe getting to and from my school.

Strongly Agree 13,326 23%

Agree 25,738 43%

Neutral 16,127 27%

Disagree 7 4%

Strongly Disagree 8 3%

59206 respondents

Yes 8.590 15%

**<sup>3.</sup>** \*Note: Remember, this survey is anonymous, please report any bullying concerns to a trusted adult at your school. The next 10 questions ask about bullying. Bullying is when 1 or more students tease, threaten, spread rumors about, hit, shove, or hurt another student over and over again. It is not bullying when 2 students of about the same strength or power argue, fight or tease each other in a friendly way. During the past 12 months, have you ever been bullied on school property?

110
-----

50,616 85%

59206 respondents

4. The primary location on school property where I was bullied during the last 12 months was:

On the school bus

1%

In the classroom

20 6%

In the cafeteria

) 2%

In the hallway

1 3%

In the restroom

1%

Other school area

2%

Does not apply to me

50,402 86%

58902 respondents

**5.** During the past 12 months, have you ever been electronically bullied? (Count being bullied through texting, Instagram, TikTok, Snapchat or other social media.)

Yes

,071 9%

No

54,135 91%

6.	After I was bullied, I:	
	Told an adult at school	5 3%
	Told a parent	9 3%
	Told a friend	3 3%
	Told someone else	1%
	Did not tell anyone	70 6%
	Doesn't apply to me	49,178 83%
		59206 respondents
7. After I told an adult at school about being bullied, the bullying		, the bullying:
	Stopped	34 5%
	Got worse	3 2%
	Stayed the same	02 5%
	Doesn't apply to me	52,072 88%
		59206 respondents

8. A teacher or another adult at school taught our class about what bullying is this school year.

Yes 39,763 67% No 19,443 33% 59206 respondents **9.** I think bullying is wrong. 32,255 54% Strongly Agree Agree 16,580 28% Neutral 7,731 13% Disagree 7 2% 3 3% Strongly Disagree 59206 respondents 10. I know different ways to intervene or help if bullying were occurring or going to occur. Strongly Agree 12,913 22% Agree 23,584 40% Neutral 18,609 31% Disagree **)1** 4% Strongly Disagree 9 3% 59206 respondents 11. I would intervene or help if another student was being bullied. Strongly Agree 12,701 21%

Agree 19,941 34%

Neutral 20,851 35%

Disagree 83 6%

Strongly Disagree 4%

59206 respondents

#### 12. What can adults do to help stop bullying at school?

Supervise the school better 11,511 19%

Start a student patrol program 96 6%

Make punishment for bullying more harsh 15,414 26%

Intervene more when they see bullying or disrespect 11,625 20%

Talk/teach about bully prevention and/ or intervention in class 10%

Help students work together and make friends 205 9%

Teach and celebrate kindness and respect more ,955 10%

59206 respondents

**13.** During the past 30 days, how many days did you carry a weapon such as a gun, knife or club on school property?

0 days 56,593 96%

1 day 1%

2 or 3 days 1%

4 or 5 days 1%

6 or more days 1%

59206 respondents

14. During the past 30 days, how many times have you been threatened by another student at school?

0 times		50,108 85%
1 time	02 5%	
2 or 3 times	.2 4%	
4 or 5 times	1 2%	
6 or 7 times	1%	

1%

8 or 9 times

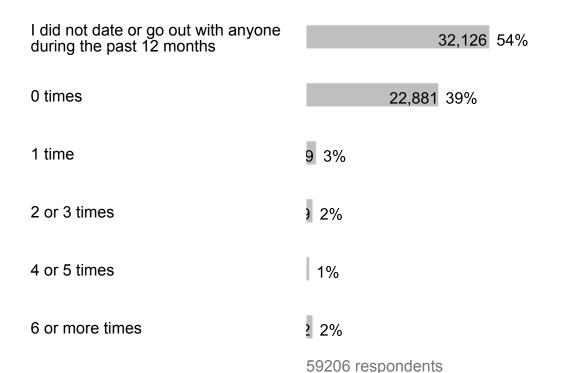
10 or 11 times 0%
12 or more times 5 3%

59206 respondents

#### 15. During the past 12 months, how many times were you in a physical fight on school property?

0 times		52,616 89%
1 time	9 4%	
2 or 3 times	7 3%	
4 or 5 times	1%	
6 or 7 times	1%	
8 or 9 times	0%	
10 or 11 times	0%	
12 or more times	1%	
	59002 respondents	

**<sup>16.</sup>** During the past 12 months, how many times did someone you were dating or going out with physically hurt you on purpose? (Count such things are being hit, slammed into something or injured with an object or weapon.)



**17.** During the past 30 days, how many days did you have at least one drink of alcohol? (Alcohol includes drinking beer, wine, flavored alcoholic beverages and liquor such as rum, gin, vodka, whiskey, etc.) For the purpose of this question, drinking alcohol does not include drinking a few sips of wine for religious purposes.

0 days		54,682 92%
1 or 2 days	9 3%	
3 or 5 days	1%	
6 to 9 days	1%	
10 to 19 days	1%	

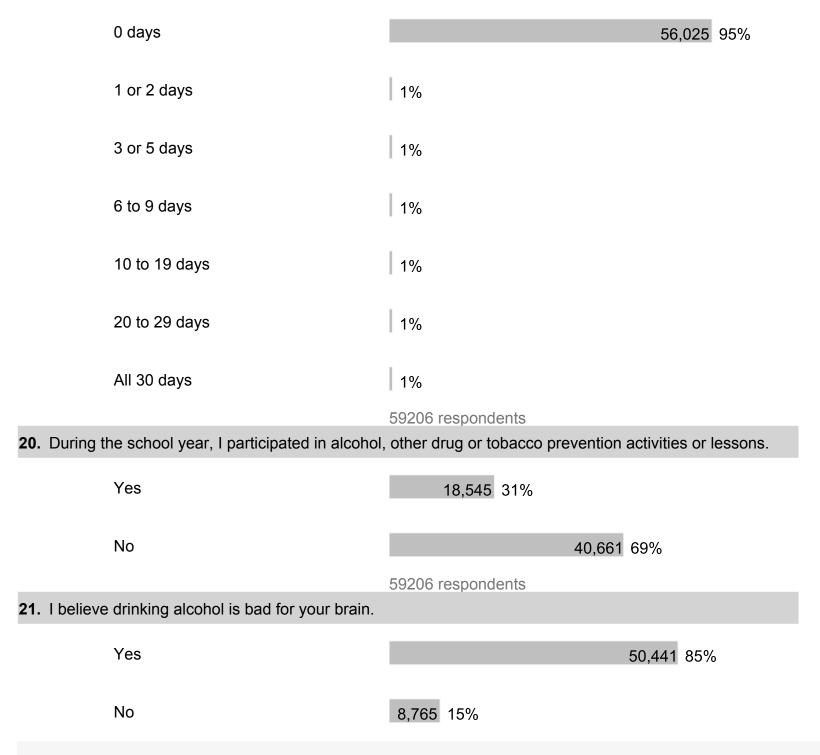
20 to 29 days 0%
All 30 days 1%

59206 respondents

**18.** During the past 30 days, how many days did you use an electronic vapor product? (Electronic vapor products include JUUL, SMOK, Suorin, Vuse, blu e-cigarettes, vapes, vape pens, e-cigars, e-hookahs, hookah pens, mods, etc.)

0 days		55,912 94%
1 or 2 days	1%	
3 or 5 days	1%	
	I	
6 to 9 days	1%	
40.1.40.1	1	
10 to 19 days	1%	
20 to 20 days	00/	
20 to 29 days	0%	
All 30 days	1%	
, ai oo aayo	1 /0	
	59206 respondents	

**<sup>19.</sup>** During the past 30 days, how many days did you use marijuana (also called pot or weed)? Do not count CBD-only or hemp products, which come from the same plant as marijuana, but do not cause a high when used alone.



# **22.** In your opinion, what percentage of Broward County students in grades 6 - 12 choose not to drink alcohol?

25% 18,054 30%

50% 17,252 29%

75% 13,191 22%

Over 80% 10,709 18%

59206 respondents

#### 23. I believe using drugs are bad for your health.

Yes 54,200 92%

No 006 8%

59206 respondents

#### 24. At what age is a human brain fully developed?

15 91 5%

18 10,446 18%

25 45,769 77%

59206 respondents

25. My school is clean and well-maintained.

Strongly Agree 226 7%

Agree 11,481 19%

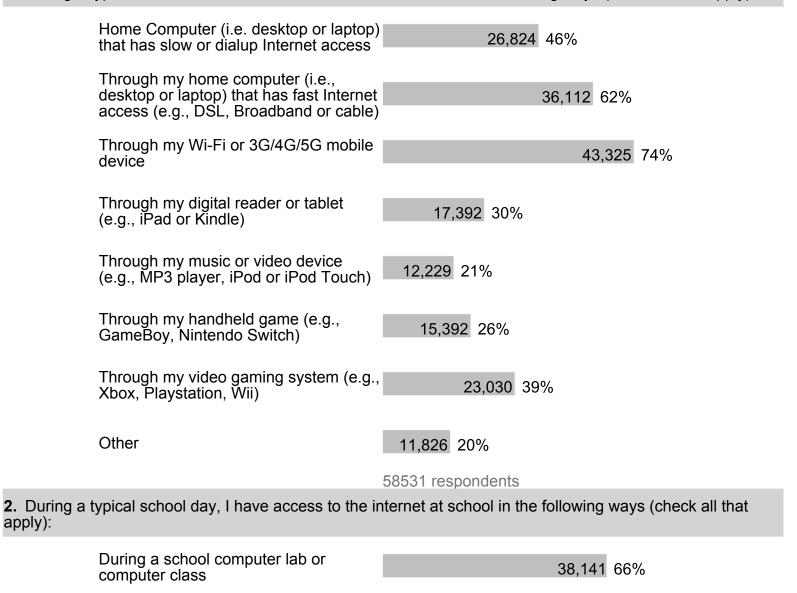
Neutral 21,994 37%

Disagree 11,252 19%

Strongly Disagree 10,253 17%

### D. Equity

1. During a typical week, I have access to the internet at home in the following ways (check all that apply):



apply):

During an academic class other than computer lab or computer class such as English or Math class

Through school library computers

Through my own laptop that I bring to school

Through my own tablet computer (such as an iPad) that I bring to school

Through my Wi - Fi or 3G/4G/5G mobile device that I bring to school

Other

8,945 16%

57454 respondents

### **E. School Support**

1. My school provides sufficient material resources (books, supplies, technology, etc.) to meet my needs.

Strongly Agree 10,181 17%

Agree 24,450 42%

Neutral 19,413 33%

Disagree 28 5%

Strongly Disagree 3 3%

58705 respondents

2. I would recommend my school to my friends.

Strongly Agree 8,486 14%

Agree 15,573 27%

Neutral 21,531 37%

Disagree 6,786 12%

Strongly Disagree 3,162 11%

### F. Wellness Support

1. If I have a problem, I know who I can go to for help.

Strongly Agree 11,429 19%

Agree 22,867 39%

Neutral 18,071 31%

Disagree 26 6%

Strongly Disagree 45 5%

58738 respondents

2. In my school, students treat adults with respect.

Strongly Agree 018 9%

Agree 11,976 20%

Neutral 26,137 45%

Disagree 9,254 16%

Strongly Disagree 3,239 11%

-	. In my school, adults treat students with respect.		
	Strongly Agree	7,635 13%	
	Agree	17,887 31%	
	Neutral	23,758 41%	
	Disagree	414 9%	
	Strongly Disagree	338 7%	
		58632 respondents	
. In my school, students treat each other with respect.			
	Strongly Agree	373 7%	
	Agree	10,905 19%	
	Neutral	26,929 46%	
	Disagree	9,048 15%	
	Strongly Disagree	7,349 13%	
		58604 respondents	
	My school provides me the support that I need.		
	Strongly Agree	7,246 12%	

Agree 19,846 34%

Neutral 24,118 41%

Disagree 990 7%

Strongly Disagree 19 5%

58319 respondents

#### 6. At my school, the following programs/services are available (check all that apply):

Counseling 41,826 72%

College and/or Career Planning 28,874 50%

Family Counseling 16,294 28%

Athletics 41,834 72%

Pro-Social Clubs (e.g., Choose Peace, SAVE Promise) 23,941 41%

Performing Arts 32,843 57%

Mentoring 20,702 36%

Academic/Social Clubs (e.g., SGA, Debate, NHS, First Priority, etc.) 33,735 58%

Peer Counseling/Peer Mediation

30,030 52%

**ROTC** 

22,342 38%

Tutoring (e.g., push-in, pull-out, etc.)

35,184 61%

Extended Learning Opportunities (ELO)

19,008 33%

Other

15,881 27%

58113 respondents

#### 7. At my school, I participate in the following programs/services (check all that apply):

Counseling

6,039 12%

College and/or Career Planning

6,692 13%

**Family Counseling** 

51 6%

**Athletics** 

15,280 30%

Pro-Social Clubs (e.g., Choose Peace, SAVE Promise)

,988 10%

O/ (VE ) TOTTISE,

9,271 18%

Performing Arts

Mentoring 301 7%

Academic/Social Clubs (e.g., SGA, Debate, NHS, First Priority, etc.) 10,283 20%

Peer Counseling/Peer Mediation ,118 10%

ROTC 539 7%

Tutoring (e.g., push-in, pull-out, etc.) 7,585 15%

Extended Learning Opportunities (ELO) 19 6%

Other 18,538 36%

51785 respondents

**8.** These are the programs/services at my school that I value most or would value if they were available at my school (check all that apply):

Counseling 10,550 20%

College and/or Career Planning 11,868 22%

Family Counseling 3,079 11%

Athletics 17,018 32%

Pro-Social Clubs (e.g., Choose Peace, SAVE Promise) 6,918 13%

Performing Arts 10,926 21%

Mentoring 6,254 12%

Academic/Social Clubs (e.g., SGA, Debate, NHS, First Priority, etc.) 9,516 18%

Peer Counseling/Peer Mediation 7,193 14%

ROTC 5,061 10%

Tutoring (e.g., push-in, pull-out, etc.) 9,231 17%

Extended Learning Opportunities (ELO);712 11%

Other 20,603 39%

53242 respondents

#### 9. I am friends with other students at this school.

Strongly Agree 22,679 38%

Agree 23,290 39%

Neutral 10,600 18%

Disagree 3 2%

Strongly Disagree 3 2%

59206 respondents

#### 10. Which character traits do you value the most in yourself and others? (check all that apply)

Cooperation 29,996 51% Responsibility 38,532 65% Citizenship 19,847 34% 45,301 77% Respect Kindness 40,652 69% Honesty 39,177 66% Self-Control 36,588 62% Tolerance 26,487 45%

59206 respondents

10,003 17%

11. I receive acknowledgement and/or praise for my strengths or accomplishments by adults at my school.

Patriotism

Strongly Agree 8,324 14%

Agree 19,768 34%

Neutral 23,914 41%

Disagree 73 7%

Strongly Disagree 90 4%

58699 respondents

12. I enjoy eating food prepared by the cafeteria.

Strongly Agree 977 7%

Agree 7,485 13%

Neutral 24,200 41%

Disagree 9,195 16%

Strongly Disagree 14,349 24%

### **G.** Accountability

1. In my school, a high-quality education is offered.

Strongly Agree 8,375 14%

Agree 21,355 36%

Neutral 23,561 40%

Disagree 30 5%

Strongly Disagree 3 4%

58764 respondents

2. My school provides me with challenging curriculum, uses a variety of teaching methods and learning experiences to develop the skills I need to succeed.

Strongly Agree 9,005 15%

Agree 22,608 39%

Neutral 22,400 38%

Disagree 42 5%

Strongly Disagree 3 3%

58628 respondents

3. My school motivates me to set academic goals and learn new things.

Strongly Agree 8,050 14%

Agree 20,299 35%

Neutral 22,810 39% Disagree 442 8% Strongly Disagree 91 5% 58592 respondents 4. My teachers use tests, projects, presentations, and portfolios to assess my understanding of what was taught. Strongly Agree 11,633 20% Agree 24,746 42% 16,851 29% Neutral 6 3% Disagree Strongly Disagree ) 2% N/A 7 4% 58663 respondents 5. My school prepares me for success in the next school year. Strongly Agree 9,996 17% Agree 23,605 40% Neutral 20,747 35% 11 4% Disagree 9 3% Strongly Disagree 58638 respondents 6. Lessons and materials in our school prepare us to be effective users of media and technology.

Strongly Agree 7,954 14% 21,723 37% Agree Neutral 23,760 41% Disagree 59 5% 8 3% Strongly Disagree 58484 respondents **7.** In class, students spend considerable amounts of time actively engaged in learning (such as solving problems, discussing ideas, creating their own work, reading, writing, speaking and researching). 7,158 12% Strongly Agree 19,662 34% Agree Neutral 24.949 43% Disagree 235 7% Strongly Disagree 4 4% 58558 respondents 8. My teachers effectively engage students in the classroom and encourage creative thinking. Strongly Agree 7,462 13% Agree 21,463 37% Neutral 24,159 41% Disagree 79 6% Strongly Disagree 2 4%

#### 58565 respondents

9. There are few distractions during class.

Strongly Agree 9,063 15%

Agree 16,081 27%

Neutral 23,716 40%

Disagree ,944 10%

Strongly Disagree 345 7%

58649 respondents

10. Students are encouraged to work in groups regularly.

Strongly Agree ,663 10%

Agree 16,817 29%

Neutral 27,704 47%

Disagree ,730 10%

Strongly Disagree 58 5%

58572 respondents

11. Teachers are generally fair when it comes to grading student work.

Strongly Agree 7,556 13%

Agree 19,725 34%

Neutral 23,797 41%

Disagree 255 7%

Strongly Disagree

60 6%

58593 respondents

**12.** I give class presentations or share my work with classmates.

Strongly Agree

3,689 11%

Agree

19,358 33%

Neutral

24,861 42%

Disagree

949 8%

Strongly Disagree

30 5%

58587 respondents

**13.** I work on assignments that challenge me and/or take more than one class period to complete.

Strongly Agree

10,321 18%

Agree

23,278 40%

Neutral

21,076 36%

Disagree

**31** 4%

Strongly Disagree

6 3%

58542 respondents

14. I complete meaningful homework to review what I learned in class and/or prepare for the next day's lesson.

Strongly Agree

7,881 13%

Agree

20,891 36%

Neutral

23,817 41%

Disagree 26 6% Strongly Disagree 8 4% 58523 respondents 15. I receive feedback about my work that helps me better understand what I'm learning. Strongly Agree 7,337 13% Agree 20,142 34% Neutral 24,124 41% Disagree 548 8% Strongly Disagree 6 4% 58577 respondents 16. I am provided opportunities to correct or improve my work. Strongly Agree 8,034 14% Agree 22,364 38% Neutral 22,392 38% Disagree 50 6% Strongly Disagree 3 4% 58503 respondents 17. I am provided opportunities to participate in class discussions and activities. Strongly Agree 8,597 15% Agree 25,294 43%

8 3% Disagree 1 2% Strongly Disagree 58491 respondents 18. My teachers explain their expectations so I can be successful. Strongly Agree 9,036 15% Agree 23,494 40% Neutral 21,894 37% Disagree 0 4% 2 3% Strongly Disagree 58556 respondents 19. My teachers provide me with information about how well I am doing in school. 7,904 14% Strongly Agree Agree 21,322 36% Neutral 23,574 40% Disagree 98 6% Strongly Disagree 7 3% 58525 respondents 20. Teachers regularly post information online or send home a newsletter. Strongly Agree 5,868 12%

21,471 37%

Neutral

Neutral 25,691 44% Disagree 317 9% Strongly Disagree 24 5% 58525 respondents 21. My teachers keep my family informed of my academic progress. Strongly Agree 7,373 13% Agree 17,361 30% Neutral 25,554 44% 426 9% Disagree Strongly Disagree 38 5% 58552 respondents 22. My school considers students' opinions when changing rules/policies and planning ways to improve the school. Strongly Agree ,653 10% Agree 14,276 24% Neutral 26,483 45% Disagree 3,450 11% Strongly Disagree 492 9% 58354 respondents

17,825 30%

23. My school shares information about school success with my community.

Agree

Strongly Agree 3,695 11%

Agree 17,639 30%

Neutral 26,911 46%

Disagree 328 7%

Strongly Disagree 35 5%

58378 respondents

24. Our school uses different ways to communicate what is happening to parents and students.

Strongly Agree 7,889 13%

Agree 20,986 36%

Neutral 24,625 42%

Disagree 01 5%

Strongly Disagree 8 4%

### **H.** Additional Information

1. What else would you like to tell us about your school?

Free form text answers are available in the exported CSV report



### **BCPS STUDENT (Grades 6-12) CUSTOMER SURVEY 2024**

run on 01/13/2025

**Custom Survey** 

1 survey(s) 59206 response(s) 157 school(s) included

### **Appendix**

### **Schools**

**Broward County Public Schools** 

Larkdale Elementary School

Park Ridge Elementary School

Plantation Elementary School

The Quest Center

Welleby Elementary School

Driftwood Middle School

Pompano Beach Elementary School

Nova Middle School

Fairway Elementary School

Lanier-James Education Center

Pine Ridge Education Center

College Academy at Broward College

Westglades Middle School

Charles Drew Elementary Magnet School

Northeast High School

Banyan Elementary School

Hollywood Hills Elementary School

Stoneman Douglas High School

Floranada Elementary School

Park Lakes Elementary School

Sunset Lakes Elementary School

Deerfield Beach Elementary School

Dave Thomas Education Center

Piper High School

Coral Springs Middle School

Apollo Middle School

Eagle Point Elementary School

Lakeside Elementary School

Pompano Beach High School

Crystal Lake Middle School

Plantation Middle School

Boulevard Heights Elementary School

Hollywood Park Elementary School

Monarch High School

Oakland Park Elementary School

Cypress Elementary School

Atlantic Technical College & Technical High School

Broadview Elementary School

James S. Hunt Elementary School

Nob Hill Elementary School

Ramblewood Middle School

Tradewinds Elementary School

Coconut Creek High School

South Plantation High School

Sheridan Technical High School

Coral Glades High School

Pompano Beach Middle School

Ramblewood Elementary School

Stirling Elementary School

Nova Dwight D. Eisenhower Elementary School

Silver Ridge Elementary School

Miramar Elementary School

Western High School

Plantation High School

**Driftwood Elementary School** 

Cypress Bay High School

Indian Ridge Middle School

Attucks Middle School

Rickards Middle School

Castle Hill Elementary School

Whiddon-Rogers Education Center

Atlantic West Elementary School

Silver Lakes Elementary School

North Side Elementary School

Margate Middle School

Dolphin Bay Elementary School

Sawgrass Elementary School

Davie Elementary School

Meadowbrook Elementary School

Bair Middle School

Nova High School

Glades Middle School

Sea Castle Elementary School

Coral Springs High School

Walter C. Young Middle School

South Broward High School

Seagull Alternative High School

Cypress Run Education Center

Indian Trace Elementary School

Griffin Elementary School

Stephen Foster Elementary School

New Renaissance Middle School

Parkside Elementary School

William T. McFatter Technical College

Silver Lakes Middle School

Lyons Creek Middle School

McNab Elementary School

Croissant Park Elementary School

Riverside Elementary School

Millennium 6-12 Collegiate Academy

Cooper City High School

Margate Elementary School

New River Middle School

J. P. Taravella High School

William Dandy Middle School

Nova Blanche Forman Elementary School

Broward Estates Elementary School

North Andrews Gardens Elementary School of the Arts

Winston Park Elementary School

Riverland Elementary School

McNicol Middle School

Coral Park Elementary School

Bennett Elementary School

Lauderdale Lakes Middle School

Cross Creek School

Robert C. Markham Elementary School

Henry D. Perry Educational Center

Oakridge Elementary School

Deerfield Park Elementary School

McArthur High School

Pioneer Middle School

Flamingo Elementary School

Whispering Pines School

Charles W. Flanagan High School

Fort Lauderdale High School

Blanche Ely High School

**Bright Horizons School** 

Sawgrass Springs Middle School

Stranahan High School

Bayview Elementary School

Hawkes Bluff Elementary School

Cooper City Elementary School

Olsen Middle School

Seminole Middle School

Hollywood Hills High School

Royal Palm Elementary School

Deerfield Beach Middle School

Parkway Middle School of the Arts

**Everglades Elementary School** 

Boyd H. Anderson High School

Gulfstream Academy of Hallandale Beach

Central Park Elementary School

Lauderhill 6-12

**Broward Virtual Education** 

Deerfield Beach High School

Dillard Elementary School

Sheridan Hills Elementary School

Sheridan Park Elementary School

Hallandale All Magnet High School

Falcon Cove Middle School

Tequesta Trace Middle School

Miramar High School

Annabel C. Perry Elementary School

Sunrise Middle School

Westpine Middle School

Pines Middle School

Forest Glen Middle School

**Everglades High School** 

Forest Hills Elementary School

Dillard High School

Coral Springs Elementary School

Silver Trail Middle School

West Broward High School

Discovery Elementary School

Beachside Montessori Village Elementary

Gulfstream Early Learning Center